n-type TOPCon

HIGH PERFORMANCE DUAL GLASS MODULE

RSM108-10-440-465NDG



The module picture is for reference only

440-465_{wp} 22.8_w

Power Output Range

Maximum Efficiency

0~+3%

Positive power tolerance

1500_{VDC}

Maximum System Voltage

KEY FEATURES



Perfect for residential scenario application



Excellent power generation



Excellent anti-LID & anti-PID performance



Excellent temperature coefficient (Pmax): -0.29%/°C



Excellent weak-light performance



Excellent warranty assurance

































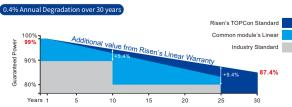




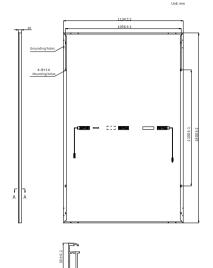


LINEAR PERFORMANCE WARRANTY

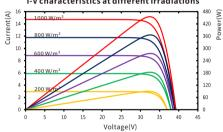
15 years Product Warranty / 30 years Linear Power Warranty

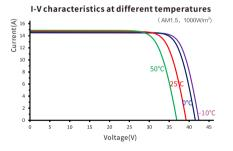


Dimensions of PV Module



RSM108-10-455NDG I-V characteristics at different irradiations





PACKAGING CONFIGURATION

	40ft(HQ)	20ft
Number of modules per container	864	216
Number of modules per pallet	36	36
Number of pallets per container	24	6
Packaging box dimensions (LxWxH) in mm	1820×1110×1260	
Box gross weight[kg]	950	

ELECTRICAL DATA (STC)

Model Type	RSM108-10-440-465NDG					
Rated Power in Watts-Pmax(Wp)	440	445	450	455	460	465
Open Circuit Voltage-Voc(V)	38.61	38.83	39.05	39.26	39.47	39.68
Short Circuit Current-Isc(A)	14.55	14.61	14.66	14.72	14.79	14.86
Maximum Power Voltage-Vmpp(V)	32.08	32.26	32.44	32.64	32.84	33.04
Maximum Power Current-Impp(A)	13.74	13.82	13.88	13.94	14.01	14.08
Module Efficiency (%) ★	21.6	21.8	22.1	22.3	22.5	22.8

STC: Irradiance 1000 W/m 2 , Cell Temperature 25°C, Air Mass AM1.5 according to EN 60904-3.

ELECTRICAL DATA (NMOT)

Model Type			RSM108-10-4	40-465NDG		
Maximum Power-Pmax (Wp)	333.7	337.7	341.0	344.7	348.4	352.3
Open Circuit Voltage-Voc (V)	35.91	36.11	36.32	36.51	36.71	36.90
Short Circuit Current-Isc (A)	11.93	11.98	12.02	12.07	12.13	12.19
Maximum Power Voltage-Vmpp (V)	29.77	29.94	30.10	30.29	30.48	30.66
Maximum Power Current-Impp (A)	11.21	11.28	11.33	11.38	11.43	11.49

NMOT: Irradiance at 800 W/m², Ambient Temperature 20°C, Wind Speed 1 m/s.

MECHANICAL DATA

Solar cells	n-type TOPCon
Cell configuration	108 cells (6×9+6×9)
Module dimensions	1800×1134×30mm
Weight	25kg
Superstrate	High Transmission, Low Iron, AR Coated Heat Strengthened Glass
Substrate	Heat Strengthened Glass
Frame	Anodized Aluminium Alloy, Silver Color
J-Box	Potted, IP68, 1500VDC, 3 Schottky by pass diodes
Cables	4.0mm², Positive(+)1200mm, Negative(-)1200mm (Connector Included), or customized length
Connector	Risen Twinsel PV-SY02, IP68

TEMPERATURE & MAXIMUM RATINGS

Nominal Module Operating Temperature (NMOT)	44°C±2°C
Temperature Coefficient of Voc	-0.25%/°C
Temperature Coefficient of Isc	0.046%/°C
Temperature Coefficient of Pmax	-0.29%/°C
Operational Temperature	-40°C~+85°C
Maximum System Voltage	1500VDC
Max Series Fuse Rating	30A
Limiting Reverse Current	30A

THE POWER OF RISING VALUE



RISEN ENERGY CO., LTD.

Tashan Industry Zone, Meilin, Ninghai 315609, Ningbo | PRC Tel: +86-574-59953239

Fax: +86-574-59953599

E-mail: marketing@risenenergy.com Website: www.risenenergy.com CAUTION: READ SAFETY AND INSTALLATION INSTRUCTIONS BEFORE USING THE PRODUCT.

 \mathbb{C} 2024 Risen Energy. All rights reserved. Contents included in this datasheet are subject to change without notice. No special undertaking or warranty for the suitability of special purpose or being installed in extraordinary surroundings is granted unless as otherwise specifically committed by manufacturer in contract document.

[★] Module Efficiency (%): Round-off to the nearest number